4.4" (Color) Front Light Panel

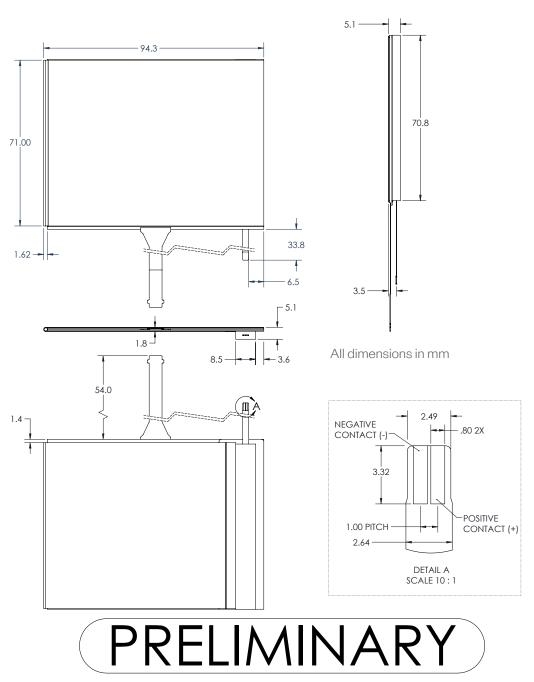
12567-06 | Product Data Sheet | 2020

Overview

The **FLEx Front Light Panel** optical film is designed to laminate to the front surface of **JDI reflective display (LPM044M141A)** to provide high quality on-demand display lighting. This thin plastic panel incorporates only a single LED which enables product designers to develop ultra-thin devices and minimize battery use.

- One low-power LED (included in Front Light)
- Over 80x less power compared to traditional backlighting
- 0.05 mm thick FLEx film is over **5x thinner** than alternative lightguides
- Simple I/F and Connectivity to System Board

Mechanical



FLEx and the FLEx logo are trademarks of FLEx Lighting II, LLC. The JDI logo is a registered trademark of Japan Display Inc. @2020 FLEX Lighting II, LLC. All rights reserved. Document Number: 12643-01_T2

These product sheets are the proprietary product of FLEx Lighting II, LLC (FLEx) and may not be reproduced in any form without the express written consent of FLEx. The application examples in these specification sheets are provided to explain the representative applications of the device and are not intended to guarantee any industrial property right or other rights or license you to use them. FLEx assumes no responsibility for any problems related to any industrial property right or data, materials structures and other contents at any time without notice in order to improve design or reliability. FLEx takes no responsibility for damage caused by improper use of the device. Contact a FLEx sales representative for any questions about using this device.

For more information: WEB flexlighting.com CONTACT flexlighting.com/contact PHONE 773-295-0305

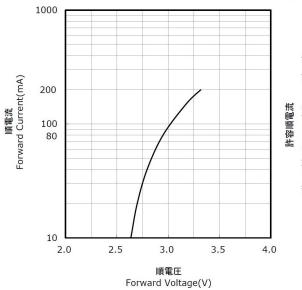


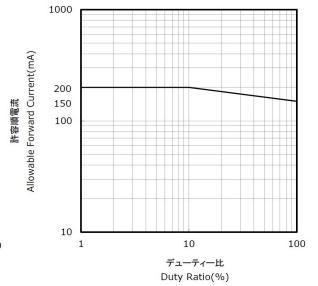
4.4" (Color) Front Light Panel

12567-06 | Product Data Sheet | 2020

Electrical

ltem	Symbol	Typical	Absolute Max	Unit
Forward Current	I _F	40	60	mA
Pulse Forward Current	l _{EP}		200	mA
Forward Voltage	V _F	2.95	3.4	V





For more information: WEB flexlighting.com

FLEx

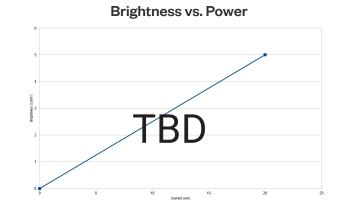
CONTACT flexlighting.com/contact PHONE 773-295-0305

Example ZIF Connectors:

- Molex 503480-0400
- Molex 52745-0497
- Molex 54550-0471
- Molex 54548-0471 (bottom)
- Molex 505110-0492

Optical (PRELIMINARY)

4.4" JDI + Front Light (12567-06)								
ltem		Symbol	TYP.	Unit	Remark			
Viewing Angle CR >2	V	Θ 11 Θ 12	40 45	° (Degree)	[Remark 1]			
	Н	Θ 21 Θ 22	60	° (Degree)				
Contrast Ratio	Front light ON	CR	10		[Remark 2]			



Remark 2: Definition of Contrast Ratio

Reflection intensity in white display Contrast Ratio (CR) = Reflection intensity in black display

Remark 1: Viewing Angle Θ22 Θ11 Θ21

Θ12

Measurements taken with a Minolta Chroma Meter CS-100 at a 17" view distance

FLEx and the FLEx logo are trademarks of FLEx Lighting II, LLC. The JDI logo is a registered trademark of Japan Display Inc. ©2020 FLEx Lighting II, LLC. All rights reserved. Document Number: 12643-01 T2

These product sheets are the proprietary product of FLEX Lighting II, LLC ("FLEX") and may not be reproduced in any form without the express written consent of FLEX. The application examples in these specification sheets are provided to explain the representative applications of the device and are not intended to guarantee any industrial property right or other rights or losse you to use them. FLEX assumes no responsibility for any problems related to any industrial property right of a third party resulting from the use of the device. FLEX reserves the rights or make replications, characteristics, data, materials, structures and other contents at any time without notice in order to improve design or reliability. FLEX takes no responsibility for damage caused by improper use of the device. Contact a FLEX sales representative for any questions about using this device.